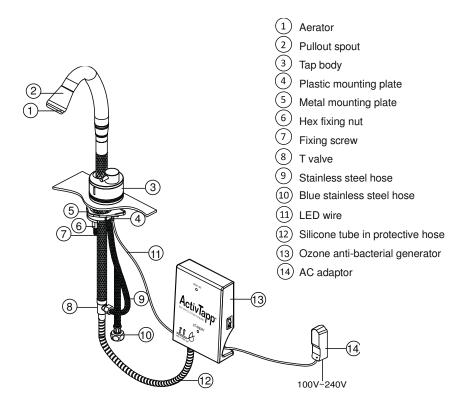
E. ACTIVTAPP PARTS LIST



F. ACTIVTAPP SPECIFICATIONS

ActivTapp[™] (€

Model	OZ-1000
Input Voltage	DC 12V
Power Consumption	6W MAX
Size of Ozone Generator (H x W x D)	7.5in x 5.0in x 1.75in
Serial Number Location	Label on back of generator
Water Pressure	35-70 psi
Water Temperature	40°F - 100°F
Mounting Hole Dimension	1.57 in



Thank you for purchasing the ActivTapp activated ozone faucet. Ozone is naturally produced from the oxygen in the air. Our patented technology mixes the ozone with the water to produce a natural, powerful disinfectant which is extremely effective against bacteria, pesticides, and odor. Ozone is 3000 times stronger than chlorine without leaving any chemical residue. Since ozone is created from oxygen, it reverts back to oxygen. The ActivTapp is stylish, complimenting any kitchen, and provides a powerful tool that allows you to wash fruit and vegetables so they keep longer, wash meat so it stays fresher, and wash down all of your kitchen surfaces to disinfect without harsh chemicals.

PRODUCT FEATURES

- Versatile Limitless usage from cleaning, to cooking, to food storage.
- Eco friendly Natural disinfectant, no need to store and use harsh chemical cleaners to clean your kitchen.
- Stylish The ozone generator is tucked neatly below the counter so all you see is a beautiful faucet.
- Hi-Tech Exclusive water and air combination technology.
- Convenience Ozone can be added to the water flow with just a slight pull on the aerator, a separate faucet is not needed.
- Safety The ActivTapp uses a UL listed power supply and has a built in shut off protection inside the ozone generator.

One-year limited warranty: Effective from date of purchase

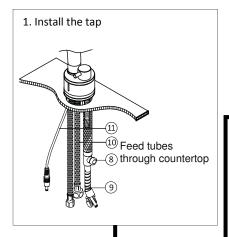
NATE OF THE PROPERTY DOES NOT COVER

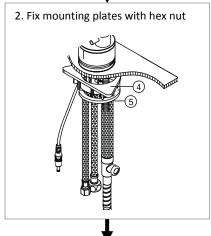
- · Damage caused by human error or incorrect installation.
- Unauthorized disassembly or modification of ozone generator.
- · Damage caused by natural disasters.
- · Ozone generator immersed or soaked in water.
- · Use of non-genuine parts.

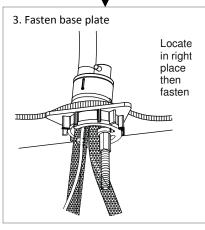


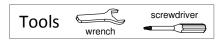
ClearWater Tech, LLC | Ozone Systems for Water & Air Purification 800.262.0203 | 805.549.9724 | 850 Capitolio Way, San Luis Obispo, CA 93401 Sales@cwtozone.com | www.cwtozone.com | LIT561 | 09152015

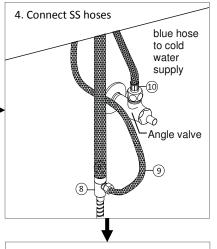
A. INSTALLATION GUIDE

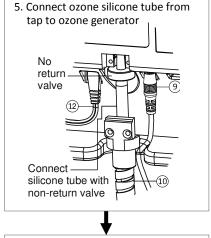


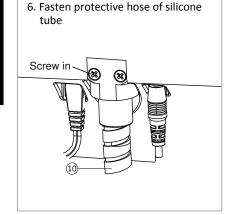






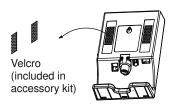






B. SETTING THE OZONE GENERATOR

Always keep the generator standing upright, as it will auto shut off when the units not in a vertical position. Keep it dry to avoid damaging internal circuit board.







Apply Velcro on backside
Apply Velcro and stand upright

Hang on the wall

C. INSTRUCTIONS FOR USE

Switch on Tap **Power on Generator** Blue light in working Turn to open mode Red light -Press down LED light turns blue, when in standby ozone is being produced mode from the generator.

D. FREQUENTLY ASKED QUESTIONS

Q1: In there a smell?	A1: The ozone water will give off a fresh smell which will dissipate within in a few minutes.
Q2: Why is the water flow reduced?	A2: This may be due to a blockage in the aerator or incoming water pipes.
Q3: Can we directly drink ozonated water?	A3: It is suggested that you let the water sit in a container for 1 hour before drinking.
Q4: What is the effectiveness of eliminating bacteria?	A4: Ozone water will reduce the most common bacteria including e Coli, Staphylococcus aureus, and Legionella pneumophila.